
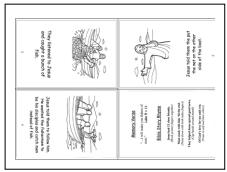
## Jesus and the Big Catch - Make a story book activity

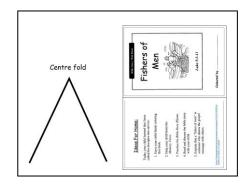
In this activity you will need:

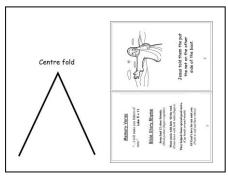
- 2 x A4 piece of white paper
- Pair of scissors
- Colouring pencils or pens
- A clever mum or dad to help you with the cutting, folding and adapting the instructions if you need help.
- 1) Firstly, cut out the two large rectangles from the A4 sheets.





2) Now, fold each sheet along the centre line.





- 3) Now fold each sheet along the other centre line.
- 4) Put the second folded sheet into the first one to make the small book. Make sure the pages are in order.
- 5) Colour in the pictures in the book.